# Neutral Pion Photoproduction in the Threshold Region Testing Chiral Perturbation Theory


David Hornidge

MOUNT ALLISON UNIVERSITY A2, CB, and TAPS Collaborations Mainzer Mikrotron

07 August 2012















Outline

#### Outline



2 Single-Polarization Measurement:  $\vec{\gamma} p \rightarrow \pi^0 p$ 

3 Double-Polarization Measurement:  $\vec{\gamma}\vec{p} \rightarrow \pi^0 p$ 



How do we test QCD in the non-perturbative regime?

High-precision measurements with polarization observables.

Near-Threshold  $\pi^0$  Photoproduction

Can be used to test **Chiral Perturbation Theory (ChPT)**, an effective field-theory of the strong interaction based on the symmetries of QCD.

In its domain of validity, **ChPT** represents predictions of QCD *subject to the errors imposed by uncertainties in the LECs and by neglect of higher order terms.* 

Any discrepancy which is significantly larger than the combined experimental and theoretical errors **MUST** be taken seriously!

Lattice QCD is another technique, and presently great strides are being made...

David Hornidge (Mount Allison University)

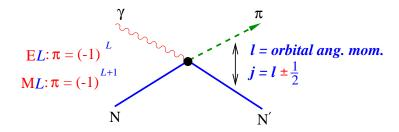
# Partial-Wave Analysis and Multipoles

How can we compare experimental results to ChPT and other theoretical approaches?

Through partial-wave analysis by extracting multipoles.

- Multipoles are an instructive meeting ground between theory and experiment.
- A Model-Independent Partial-Wave Analysis can be used to obtain the multipoles from experiment.

#### Photoproduction Amplitudes



In the threshold region, S-, P- and even D-waves contribute:

/ = 0	$E_{0^+}$	S-wave
l = 1	$E_{1^+}, \ M_{1^+}, \ M_{1^-},$	P-waves
<i>l</i> = 2	$E_{2^+}, E_{2^-}, M_{2^+}, M_{2^-}$	D-waves

Energy dependence of *P*-waves is not totally clear:  $\sim q$ ,  $\sim qk$  or something completely different?

The *D*-waves are small, but non-negligible.

#### Partial-Wave Analysis

A carefully chosen set of 8 independent observables is enough for a complete description of an experiment using photoproduction.

For a complete partial-wave analysis, one needs fewer observables, and with 4 one can obtain solutions with only discrete sign ambiguities.

Below the  $2\pi$  threshold, we only need two observables and unitarity.

set	observables			
single	${ m d}\sigma/{ m d}\Omega$	Σ	Т	Р
beam-target	G	Н	Е	F
beam-recoil	Ox'	Oz'	Cx'	Cz'
target-recoil	Tx'	Tz'	Lx'	Lz'

### Model-Independent Partial-Wave Analysis

With help from

L. Tiator, M. Hilt, C. Fernández Ramírez, A.M. Bernstein

Complete PWA in  $\pi^0$  photoproduction below  $2\pi$  threshold.

Need only two observables,  $d\sigma/d\Omega$ ,  $\Sigma$ , and unitarity.

How is it done?

- Use Empirical Single-Energy and Energy-Dependent Fits to  $d\sigma/d\Omega$  and  $\Sigma$ .
- Extract coefficients and multipoles.
- Compare to ChPT and other theoretical approaches.

# Empirical Single-Energy Fits to the Multipoles

#### S- and P-waves only

$$\frac{d\sigma}{d\Omega}(\theta) = \frac{q}{k} \left( \mathbf{a}_0 + \mathbf{a}_1 \cos \theta + \mathbf{a}_2 \cos^2 \theta \right)$$
$$\frac{d\sigma}{d\Omega}(\theta) \Sigma(\theta) = \frac{q}{k} \sin^2 \theta \mathbf{b}_0$$

#### Coefficients

$$a_{0} = |E_{0^{+}}|^{2} + P_{23}^{2} \qquad P_{1} = 3E_{1^{+}} + M_{1^{+}} - M_{1^{-}}$$

$$a_{1} = 2\text{Re}E_{0^{+}}P_{1} \qquad P_{2} = 3E_{1^{+}} - M_{1^{+}} + M_{1^{-}}$$

$$a_{2} = P_{1}^{2} - P_{23}^{2} \qquad P_{3} = 2M_{1^{+}} + M_{1^{-}}$$

$$b_{0} = \frac{1}{2}(P_{3}^{2} - P_{2}^{2}) \qquad P_{23}^{2} = \frac{1}{2}(P_{2}^{2} + P_{3}^{2})$$

4 measured quantities,  $a_0, a_1, a_2, b_0$ , and 4 unknown real parameters,  $\text{Re}E_{0^+}, P_1, P_2, P_3$ .

### Empirical Energy-Dependent Fits to the Multipoles

Multipoles are expanded as a function of  $\boldsymbol{W}$ 

Fit the coefficients using the following ansatz:

S-wave:

$$E_{0^{+}}(W) = E_{0^{+}}^{(0)} + E_{0^{+}}^{(1)} \left[ \frac{k_{\gamma}^{\text{lab}}(W) - k_{\gamma,\text{thr}}^{\text{lab}}}{m_{\pi^{+}}} \right] + i\beta \frac{q_{\pi^{+}}(W)}{m_{\pi^{+}}}$$

P-wave:

$$P_i(W) = \frac{q_{\pi^0}(W)}{m_{\pi^+}} \left\{ P_i^{(0)} + P_i^{(1)} \left[ \frac{k_{\gamma}^{\mathsf{lab}}(W) - k_{\gamma,\mathsf{thr}}^{\mathsf{lab}}}{m_{\pi^+}} \right] \right\}$$

Superscripts (0),(1) denote intercept and slope, respectively.

Obtain smooth function of incident photon energy.

Chiral Dynamics 2012

# $ec{\gamma} \mathbf{p} ightarrow \pi^0 \mathbf{p}$

Analysis done by S. Prakhov (UCLA) and DH. Paper in preparation.

Theory support from L. Tiator, M. Hilt, S. Scherer, C. Fernández Ramírez, and A.M. Bernstein. To be published very soon.

- Data taken in December 2008.
- CB-TAPS detector system.
- Big improvement over previous result (TAPS 2001, Schmidt et al.)

# $ec{\gamma} \mathbf{p} ightarrow \pi^0 \mathbf{p}$ – Experimental Details

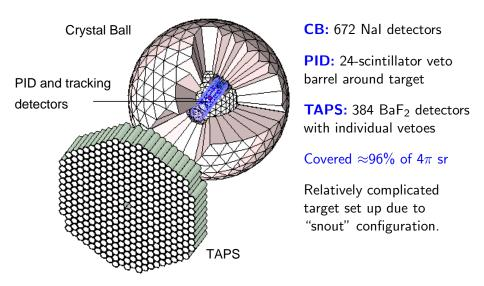
#### Equipment:

- A2 Hall.
- Glasgow-Mainz photon-tagging spectrometer.
- CB-TAPS.
- Cryogenic LH<sub>2</sub> "snout" target.

#### **Run Parameters:**

Electron Beam Energy	855 MeV		
Target	10-cm LH <sub>2</sub>		
Radiator	100 $\mu$ m Diamond		
Tagged Energy Range	100 – 800 MeV		
Channel Energy Resolution	2.4 MeV		
Polarization Edge	$\sim$ 190 MeV		
Degree of Polarization	40 - 70%		
Beam on Target	90 h Full $+$ 20 h Empty		

#### Detector Set-Up



## Comparison with TAPS 2001

#### Advantage CB-TAPS 2008

- Efficiency for  $\pi^0$  detection: 90% vs. 10%.
- Target-empty data taken.
- Higher polarization.
- Smaller systematic errors.

#### Advantage TAPS 2001

- 40% less target-window material due to target and scattering-chamber design.
- Better incident photon energy resolution.

### Disagreement for $\Sigma$ with TAPS 2001

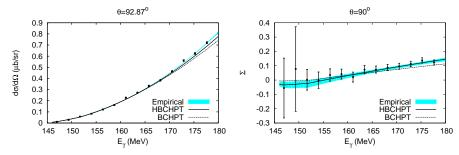
#### Serious disagreement between CB-TAPS 2008 and TAPS 2001 for $\Sigma$

Source?  $\Rightarrow$  Target windows in TAPS 2001 measurement.

- $0^+$  nuclei (C and O) have  $\Sigma = 1$  and thus contribute *significantly* to the measured asymmetry.
- $d\sigma/d\Omega$  was corrected for target windows but  $\Sigma$  was NOT!

Erratum for TAPS 2001 has been submitted to PRL...

## $\mathrm{d}\sigma/\mathrm{d}\Omega$ and $\Sigma$ at $90^\circ$



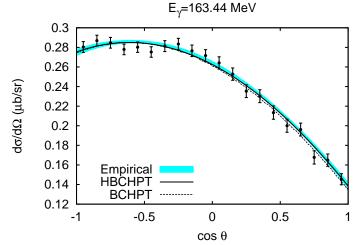
Plots courtesy of C. Fernández Ramírez

Excellent statistics in both  $d\sigma/d\Omega$  and  $\Sigma$ 

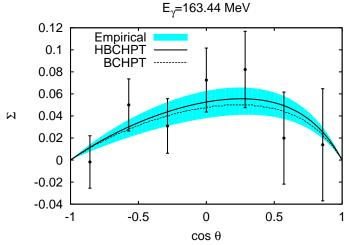
For the first time, energy dependence of  $\Sigma$ .

```
Good agreement with ChPT.
```

#### Sample Results

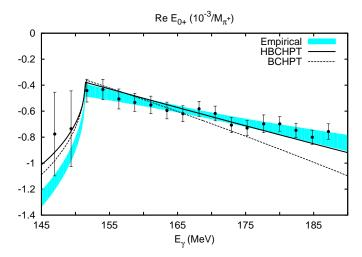


#### Sample Results



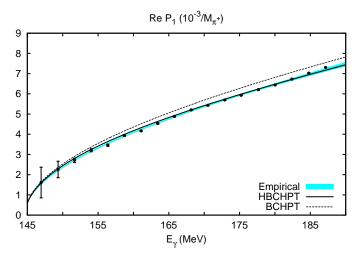
Plots courtesy of C. Fernández Ramírez

#### S-Wave Amplitude



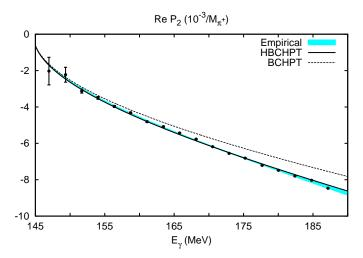
Plots courtesy of C. Fernández Ramírez

#### P-Wave Amplitudes

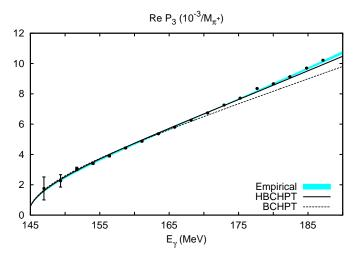


Plots courtesy of C. Fernández Ramírez

#### P-Wave Amplitudes



#### P-Wave Amplitudes



Plots courtesy of C. Fernández Ramírez

# $\vec{\gamma} \mathbf{p} ightarrow \pi^0 \mathbf{p}$ — Conclusions

- Target-window contributions are very important near threshold, *even* for the asymmetry.
- HBChPT and Relativistic ChPT are in agreement, with good  $\chi^2_{\rm red}$  values up to around 168 MeV.
- Reasonable agreement with DMT2001 and Lutz-Gasparyan predictions.
- Energy dependence is obviously a big improvement.
- First draft of paper is currently in the works...

# $ec{\gamma}ec{\mathbf{p}} ightarrow\pi^0\mathbf{p}$

#### Proposal A2-10/09

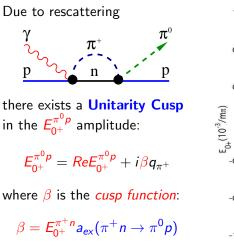
We measure two polarization observables simultaneously:

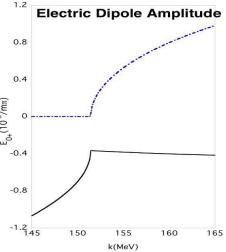
• Transverse target asymmetry T: sensitive to the  $\pi N$  phase shifts, and provides information for neutral charge states  $(\pi^0 p, \pi^+ n)$  in a region of energies that are not accessible to conventional  $\pi N$  scattering experiments.

With this we hope to test strong isospin breaking due to  $m_d - m_u$ .

• **Beam-target asymmetry** *F*: sensitive to *D*-wave multipoles, which have recently been shown to be important in the near-threshold region.

### Complex Nature of Multipoles





# Imaginary Part of $E_{0^+}^{\pi^0 p}$

Target Asymmetry, T

- Use  $T = Im E_{0^+}^{\pi^0 p} (P_3 P_2) \sin \theta$  to make a direct determination of  $Im E_{0^+}^{\pi^0 p}$  above the  $\pi^+ n$  threshold.
- Extract  $\beta$ .
- Use the known value of  $E_{0^+}^{\pi^+ n}$  to find  $a_{ex}(\pi^+ n \to \pi^0 p)$
- Test strong isospin breaking since

$$a_{ex}(\pi^+ n \rightarrow \pi^0 p) = a_{ex}(\pi^- p \rightarrow \pi^0 n)$$

• 2% effect, so precise data with low systematic errors are necessary.

# $\vec{\gamma} \vec{\mathbf{p}} ightarrow \pi^0 \mathbf{p}$ – Experimental Details

Analysis done by S. Schumann (Mainz-MIT), P. Hall Barrientos (Edinburgh), and P. Otte (Mainz). Work in progress.

Polarized beam and target.

- Data taken in September 2010 and February 2011.
- CB-TAPS detector.
- Butanol Frozen-Spin Target.
- Circularly polarized photon beam.
- Measured target asymmetry, T, and beam-target asymmetry, F.

# $ec{\gamma}ec{\mathbf{p}} ightarrow\pi^0\mathbf{p}$ – Experimental Details

#### Equipment:

- A2 Hall.
- Glasgow-Mainz photon-tagging spectrometer.
- CB-TAPS with MWPC and Čerenkov detector.
- Circularly polarized photons.
- Butanol frozen-spin target with transverse coil.

#### **Run Parameters:**

Electron Beam Energy	450 MeV		
Target	Butanol		
Radiator	Møller Foil		
Tagged Energy Range	100 – 400 MeV		
Channel Energy Resolution	1.2 MeV		
Target Polarization	pprox80%		
Beam on Target	700 h ${\sf C_4H_{10}O}$ and 100 h ${\sf C}$		

#### Experimental Challenges

- Butanol target is made up of C<sub>4</sub>H<sub>10</sub>O, and so there are lots of backgrounds. Essentially one heavy nucleus for every 2 protons.
- Swamped with  $\pi^0$ s from C and O, both coherent and incoherent.
- C and O nuclei are not polarized, but they dilute the asymmetries.

$$A = \frac{\sigma^+ - \sigma^-}{\sigma^+ + \sigma^-}$$
$$= \frac{(\sigma_p^+ + \sigma_c) - (\sigma_p^- - \sigma_c)}{(\sigma_p^+ + \sigma_c) + (\sigma_p^- + \sigma_c)}$$
$$= \frac{\sigma_p^+ - \sigma_p^-}{\sigma_p^+ + \sigma_p^- + 2\sigma_c}$$

• Need to know the lineshapes very well, and we must be able to eliminate effect of unpolarized, heavy nuclei.

# Heavy-Nucleus Backgrounds

Two main techniques for eliminating backgrounds:

- Background subtraction:
  - Measure heavy-nucleus lineshape with C target
  - Normalize and subtract contributions
  - Technique used by Ph.D. students P. Hall Barrientos (Edinburgh) and P. Otte (Mainz)
  - Very tricky in the threshold region due to huge coherent C cross section.
- ② Calculate Polarized Cross Sections
  - Doesn't use C data
  - Technique pioneered by S. Schumann (Mainz-MIT)

# Polarized Cross Section Technique

#### Sven Schumann

Product of unpolarized cross section and asymmetries:

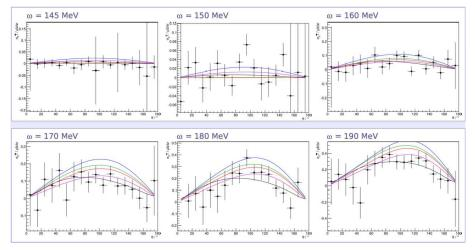
$$\sigma_0 T = \frac{1}{P_{\text{eff}}^{\gamma}} \frac{N_p^+ - N_p^-}{\epsilon \, \Phi_\gamma \, \rho_p}$$

No unpolarized contributions in the difference of  $N^+$  and  $N^-$  count rates:

$$N_{\rm but}^+ - N_{\rm but}^- = N_p^+ + N_C - N_p^- - N_C = N_p^+ - N_p^-$$

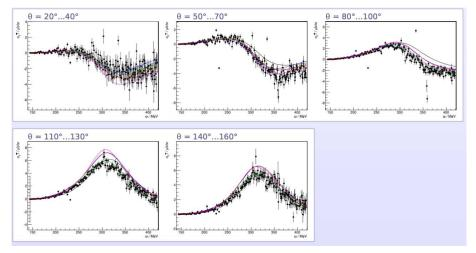
 $\Rightarrow$  Can obtain polarized cross sections directly from butanol data, meaning no explicit background subtraction from carbon measurement.

### Preliminary Angular Distributions for $\sigma_0 T$



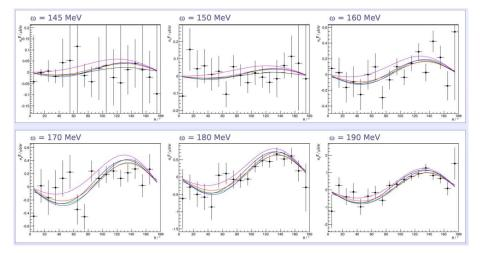
Plots courtesy of S. Schumann

### Preliminary Energy Dependence of $\sigma_0 T$



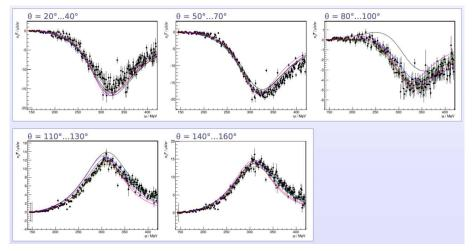
Plots courtesy of S. Schumann

### Preliminary Angular Distributions for $\sigma_0 F$



Plots courtesy of S. Schumann

#### Preliminary Energy Dependence of $\sigma_0 F$

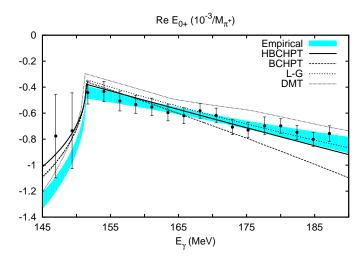


Plots courtesy of S. Schumann

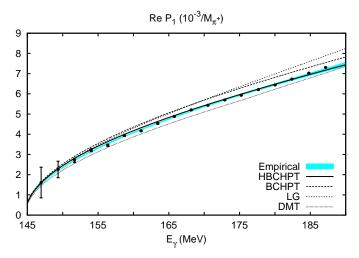
### Conclusions/Outlook

- First measurements of T and F in neutral pion photoproduction in the threshold region.
- Still a work in progress.
- More running with transverse coil to improve statistics and therefore even smaller uncertainty in *T*.
- Build an active, polarized target eliminate heavy-nucleus backgrounds altogether, improving measurement of *T*.
- Test strong isospin breaking...

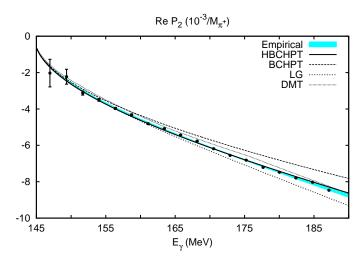
#### S-Wave Amplitude



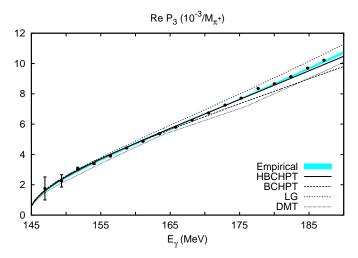
#### **P**-Wave Amplitudes



#### P-Wave Amplitudes



#### **P**-Wave Amplitudes



Plots courtesy of C. Fernández Ramírez